How do I join Camojojo ShareASale as an affiliate?

Hi~Thank you for your interest in joining Camojojo ShareASale!

The following explains the sign-up process in detail. Once you are approved onto our network you can then apply to join individual merchant programs and create trackable affiliate links.

In order to start the sign-up process, please visit this https://www.shareasale.com/shareasale.cfm?merchantID=140081

You will be guided through a registration wizard. Each section is explained in detail below

1. Login Details

Please complete the details:

- Username
- Password
- Country



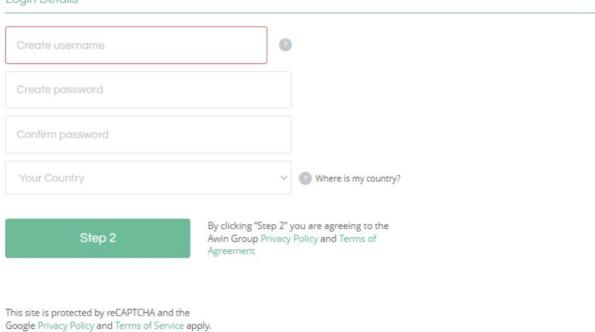


Thank you for your interest in the Camojojo Affiliate program(www.camojojo com). Camojojo is a dynamic brand focused on the Trail Camera. With the heavy R&D investment on the most advanced camera lens, lightning speed trigger speed, Al animal recognitions, and live streaming, we have grown to be the leader in the trail camera industry. Camojojo is pioneering more advanced hunting camera features, each of our products combines high-technology with practicality to give customers what they need. Camojojo Affiliate Program offers 15%-20% commission rate for affiliates, and seasonal commission increase campaigns. Don't hesitate to contact us any you got any idea on partnership!

Choose a username	Password	
Country	Confirm Password	
to meeting an arrount up a arras to a	our Terms Of Use and Privacy Policy.	

Affiliate Account Creation

Login Details



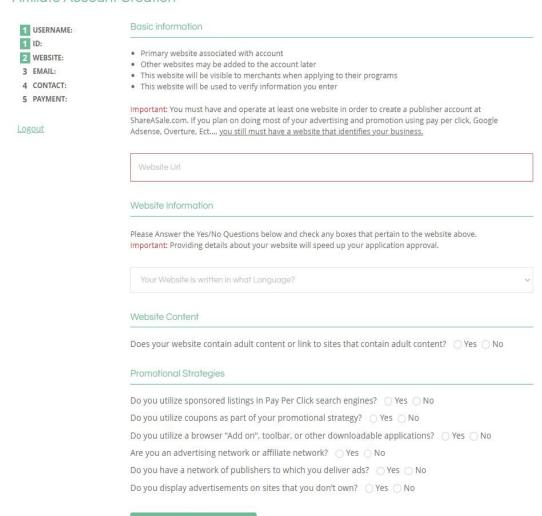
By clicking "Step 2"you are agreeing to the Awin Group Privacy Policy and Term of Agreement

2.Basic Information

Please complete the details:

- Primary website
- Website information
- Website content
- Promotional strategies

Affiliate Account Creation



3.Email Address & Confirmation

Please complete the details:

Email address

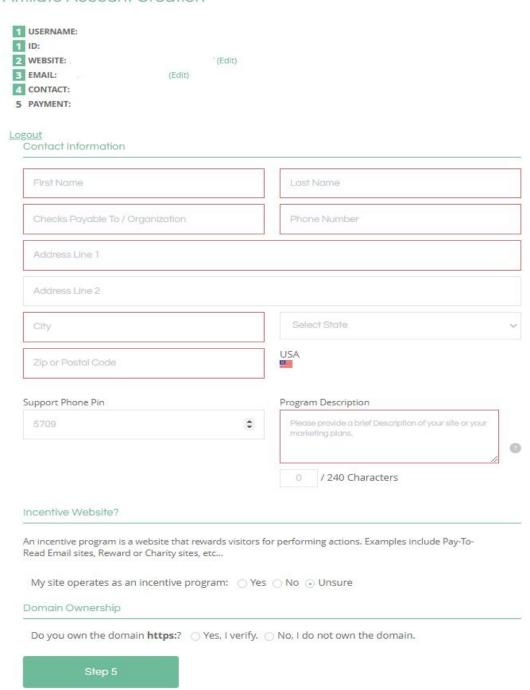
USERNAME:	
ID:	
WEBSITE:	(Edit)
EMAIL:	
CONTACT:	
PAYMENT:	
Email Address & Confin	mation email address to associate with your affiliate account. You will be asked to
Email Address & Confirence ShareASale requires a valid	
Email Address & Confirmation ShareASale requires a valid confirm the data through to the same of the	email address to associate with your affiliate account. You will be asked to he email address you provide below. access to the email address you enter, and address must be able to accept email
confirm the data through t Important: You must have from: Shareasale@Shareas	email address to associate with your affiliate account. You will be asked to he email address you provide below. access to the email address you enter, and address must be able to accept email

4.Payment

Please complete the details:

- Contact Information
- Program Description
- Incentive Website
- Domain Ownership

Affiliate Account Creation



5.Payment Information

Please complete the details:

- Check via Postal Mail
- Check via FedEx
- Direct Deposit

Affiliate Account Creation

1 USERNAME:			
1 ID:			
2 WEBSITE:		(Edit)	
3 EMAIL:	(E	dit)	
4 CONTACT:	(Edit)		
5 PAYMENT:			
Logout			SECURE PAGE
Payment Information			۵

The final step is to let us know how you would like to be paid for the commissions that you generate.

- · Payments are made on the 20th of every month that you qualify for payment*.
- · You may choose your payment method after the signup.
- · You may also change your payment method once accepted into the network.

3 Payment Options:

- 1. Direct Bank Deposit fastest and easist way to receive payments. (1 Business Day)
- 2. Check via Postal Service. (2-3 Busines Days)
- 3. Check via Federal Express.
- * \$50 Minimum Required to receive payment
- Choose Later...
- O Send Check via Postal Mail
- O Send Check via Federal Express (\$20 surcharge per check)
- Direct Deposit

Complete Sign Up


User's Terms of Agreement

Please read and agree to the terms if you would like to complete the application.

Affiliate Account Creation

User's Terms of Agreement

The following is the ShareASale.com Affiliate Agreement, which you must read and agree to before becoming a member of the ShareASale.com Network. Please take a moment to read the agreement, and when you have finished you can click the "I agree" button if you wish to complete you application.



- ✓ I AGREE TO THE ABOVE TERMS.
- ☑ I verify that the signup information that I provided is accurate to the best of my knowledge

Complete Sign Up

Confirmation Email

We will send you an email to confirm you have access to the provided email address. Please follow all instructions in the email to complete the application, then we will review the application.

Affiliate Account Creation

Thank you for your application.

We have sent an email to the address you chose, and we need you to follow the instructions in that email - once you have completed that we will review your application within the next 3 business days. Please note that this timeframe does not typically include weekends and holidays. When your application has been approved, you will be notified again via email.

Please make sure to follow the instructions in the email sent to

so that we receive your application, GB

RE-SEND CONFIRMATION EMAIL

Approval Process

You should expect to wait between 7-10 business days for our Compliance team to review your application. A member of the Compliance team may contact you by email to request more information regarding your application if you have not provided enough for it to be accepted.

Once approved, you will receive an email from ShareASale (Note: check your spam inbox in case you have not seen the email in your main inbox).

Get Started

Log in to your account at https://www.shareasale.com/info/affiliate-login/ using the email address and password you signed up with.

Note:

If you encounter problems in the process of applying for admission, you can check the detailed admission guidelines on the SAS website by link: https://help.shareasale.com/hc/en-us/categories/5155019496855-Affiliate-Account-Support. If you have any questions, you can contact us. We look forward to your joining, thank you!